

Rashida Crutchfield, MSW, EdD
Assistant Professor
California State University, Long Beach

Jennifer Maguire, PhD, MSW Assistant Professor Humboldt State University

#### **STUDENT BASIC NEEDS**

Food and housing security for students in the CSU









Faculty
Research &
Curriculum

Systemwide Coordination

Community
Partnerships &
Collaboration

Policy & Legislation

#### **Background and Research Motivation**

#### College Student Food Security

- Study of 10 community colleges in the US found 39% of students were found to have low food security
- City University of New York found 39% of students were food insecure
- University of California system found that 42% of students experienced food insecurity (23% low and 19% very low food security)

#### **Background and Research Motivation**

## College Student Housing Insecurity and Homelessness

- University of Massachusetts Boston found that 5.4% of students experienced homelessness and 45% of participants reported housing insecurity
- City University of New York reported that 40% of students experienced housing instability
- Community colleges range from 30% to 50% of students experiencing housing insecurity and 13% to 14% experiencing homelessness
- Empirical research is inadequate on the possible impacts of college student food and housing insecurity on student success indicators related to academic performance, health, and mental health.



Food Security

(USDA ERS, 2015)

h food s	
	COMILLY

No reported indications of food access problems or limitations

#### **Marginal food security**

One or two reported indications—typically of anxiety over food sufficiency or shortage of food in the house. Little or no indication of changes in diets or food intake

#### Low food security

Reports of reduced quality, variety, or desirability of diet. Little or no indication of reduced food intake

**Very low food security** 

Reports of multiple indications of disrupted eating patterns and reduced food intake

**Food Security** 

#### Low Food Security



Well, I can afford food. I can't afford great food, but I can afford food. Umm... It was tough

Dilbert (CSUSB)

**Food Security** 

#### Very Low Food Security



So basically what I used to eat three days out of the week was like Minute Maid and chips and that'd be it...I wouldn't eat anything 'cause I didn't have any money

Tiffany (CSULB)

Homelessness

(The McKinney-Vento Homeless Assistance Act, Subtitle B of Title VII)

**HOMELESSNESS** 

A lack a fixed, regular, and adequate nighttime residence.

#### Homelessness

(The McKinney-Vento Homeless Assistance Act, Subtitle B of Title VII)



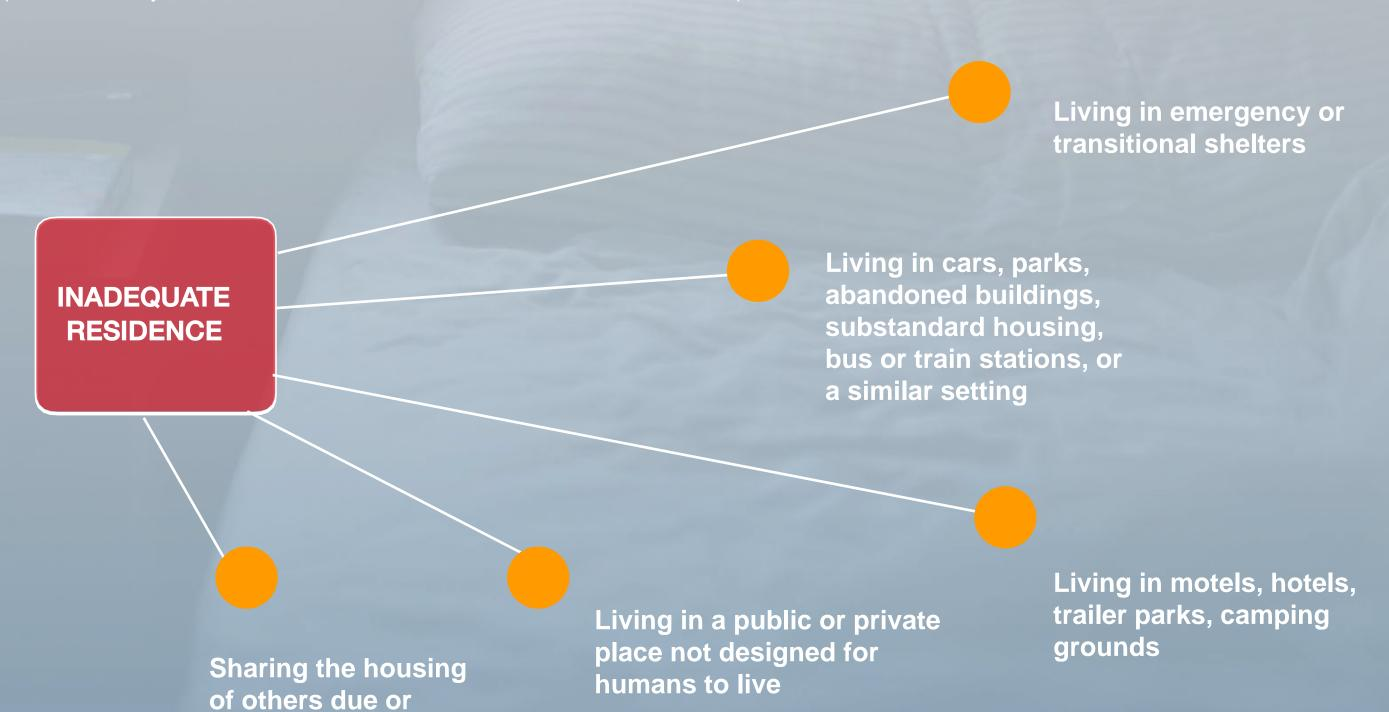
And so, I ended up being homeless for about four months. Sleeping on friends' couches, staying in my car...

Elizabeth (FSU)

#### Homelessness

(The McKinney-Vento Homeless Assistance Act, Subtitle B of Title VII)

"couch surfing"



#### Methods

#### Quantitative

Locational data was where students entered the city and location of two streets that intersected nearby their residence

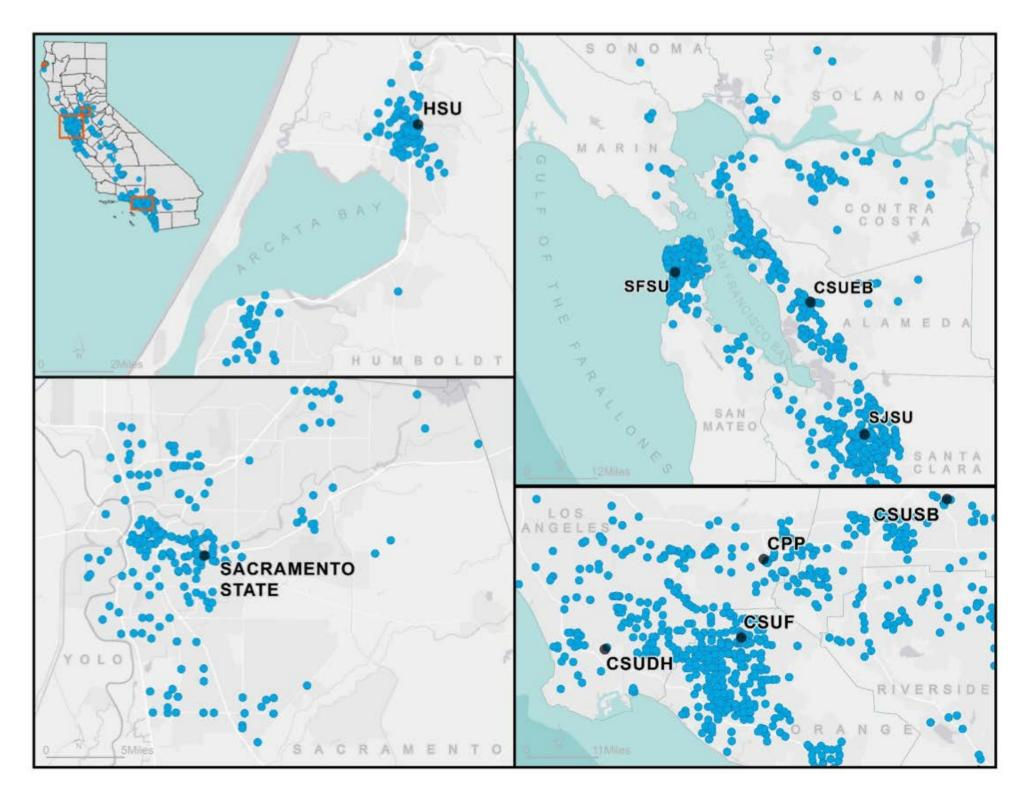
23

**Campus Surveys** 

5.8%

Students participated





**Survey Respondents Living Locations** 



- 5.8% of all CSU students participated (n=24,324)
- Overall survey sample characteristics were similar to the demographics of the CSU student body.
- Racial and ethnic groups were similar, with the percentage of White and Asian/Pacific Islander participants represented slightly higher within the sample.
- The largest difference was regarding gender, where females were over represented and males were underrepresented in the sample.

## **CSU Survey Instruments**

- 1. HUD and US Department of Ed definitions of Homelessness
- 2. U.S. Adult Food Security Survey Module (10-item)
- 3. Presenting Problems List (Academic Concerns)
- 4. CORE Healthy Days
- 5. Geospatial Point Data



## CSU Interviews and Focus Groups Sample Description

- Drawn from survey responses with experiences of food, housing or both food and housing insecurity
- 213 student participants
- Northern, southern, and central California and to include perspectives from urban, rural, and suburban areas
- Cal Poly San Luis Obispo, CSU Bakersfield, CSU Dominguez Hills, CSU Long Beach, CSU Los Angeles, CSU Northridge, CSU San Bernardino, Fresno State University, Humboldt State University, San Diego State University, and San Francisco State University

Food Security

41.6%

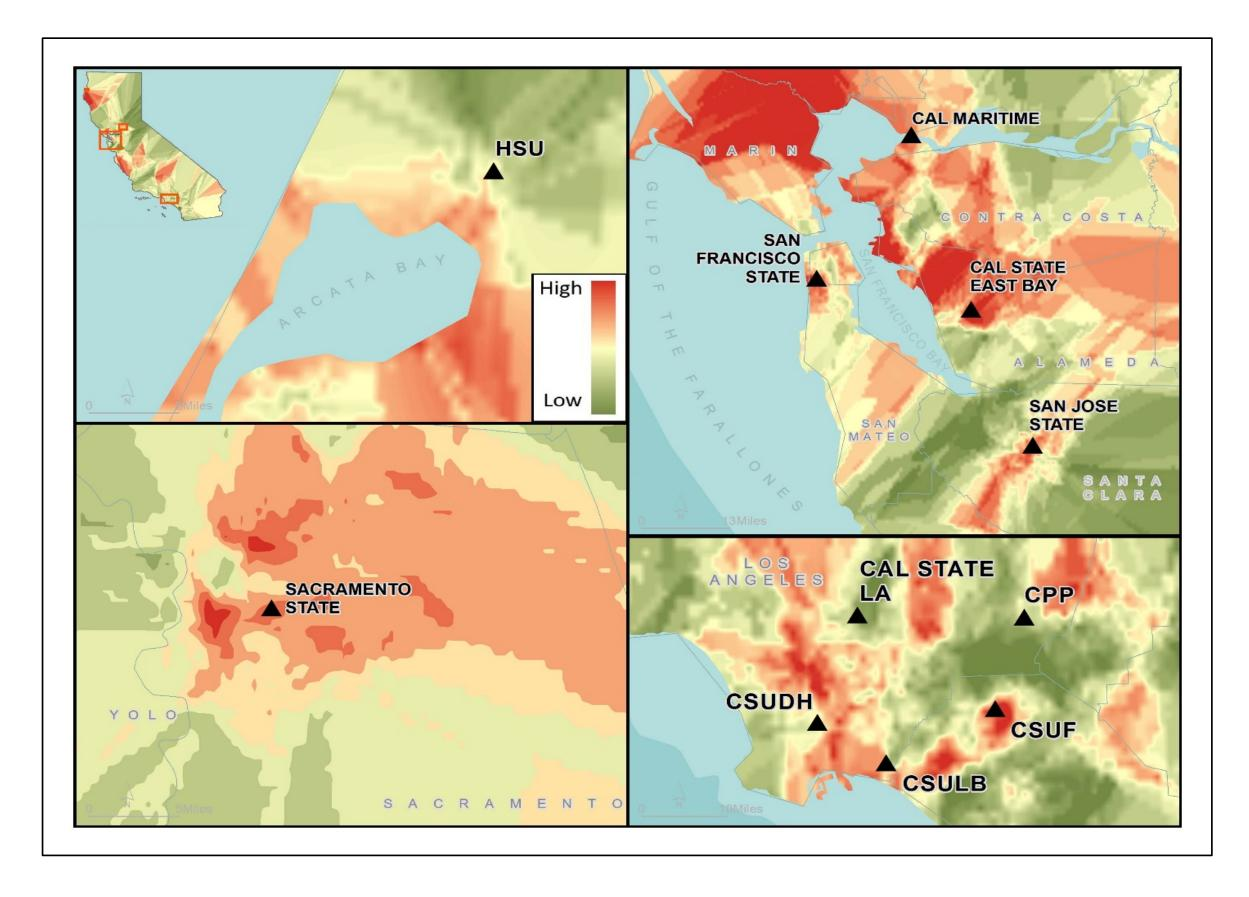
CSU Students reported food insecurity

20%

experience
low food
security

21.6%

experience very low food security



**CSU Student Food Security** 

#### **Food Security**

- Women (42.6%) reported slightly higher food insecurity than men (39.3%)
- First generation students
   (49.0%) reported higher food insecurity
- Students both first generation and Black/African American had the highest levels of food insecurity (65.9%)

	Homeless %	Housed %	
White/First generation	12.6%	87.4%	
Asian/First generation	9.6%	90.4%	Table 2
Black/African American/ First generation	18%	82%	Percentage of student homelessnes by race/ethnicity and first generation college student status.
Native Hawaiian or Other Pacific Islander /First generation	8.9%	91.1%	
Hispanic Participants/ First generation	10.1%	89.9%	
Other/First generation	10.4%	89.6%	

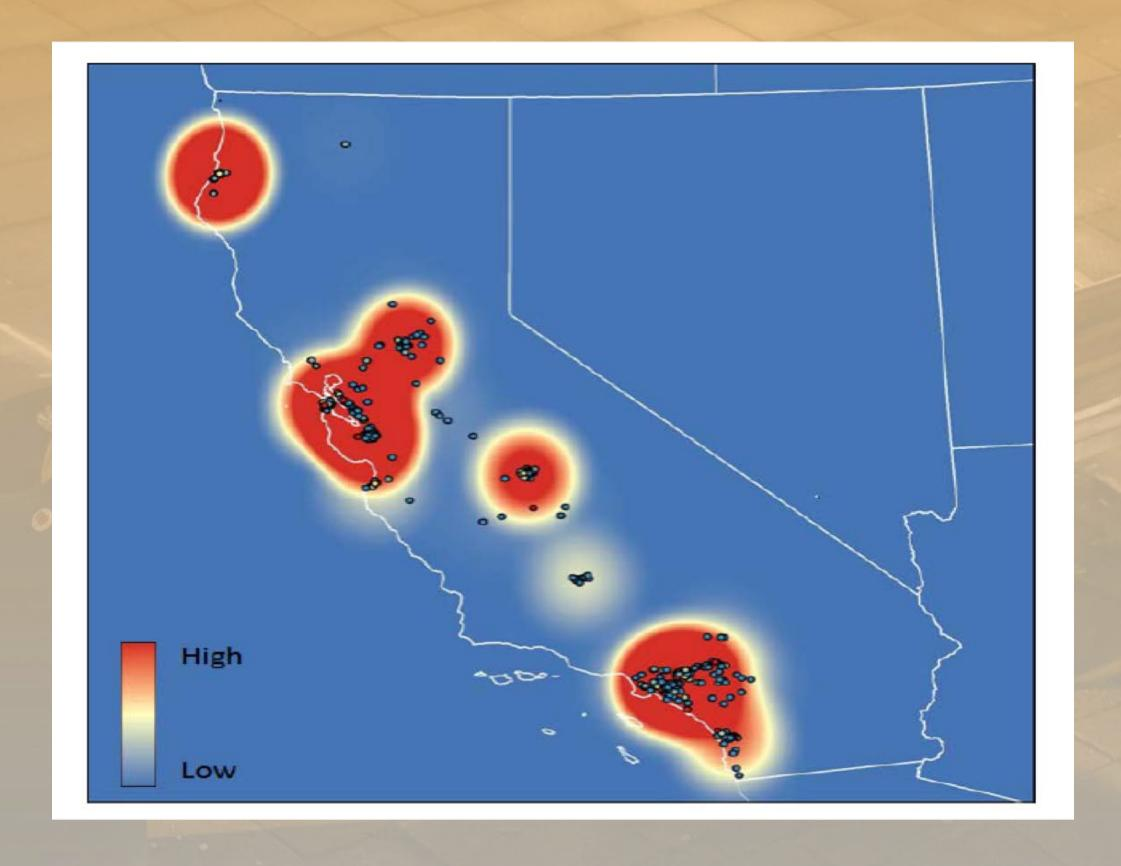
Homelessness

10.9%

of CSU STUDENTS report being homeless

18%

of African American and firstgeneration college students experienced homelessness (a higher rate than any other group)



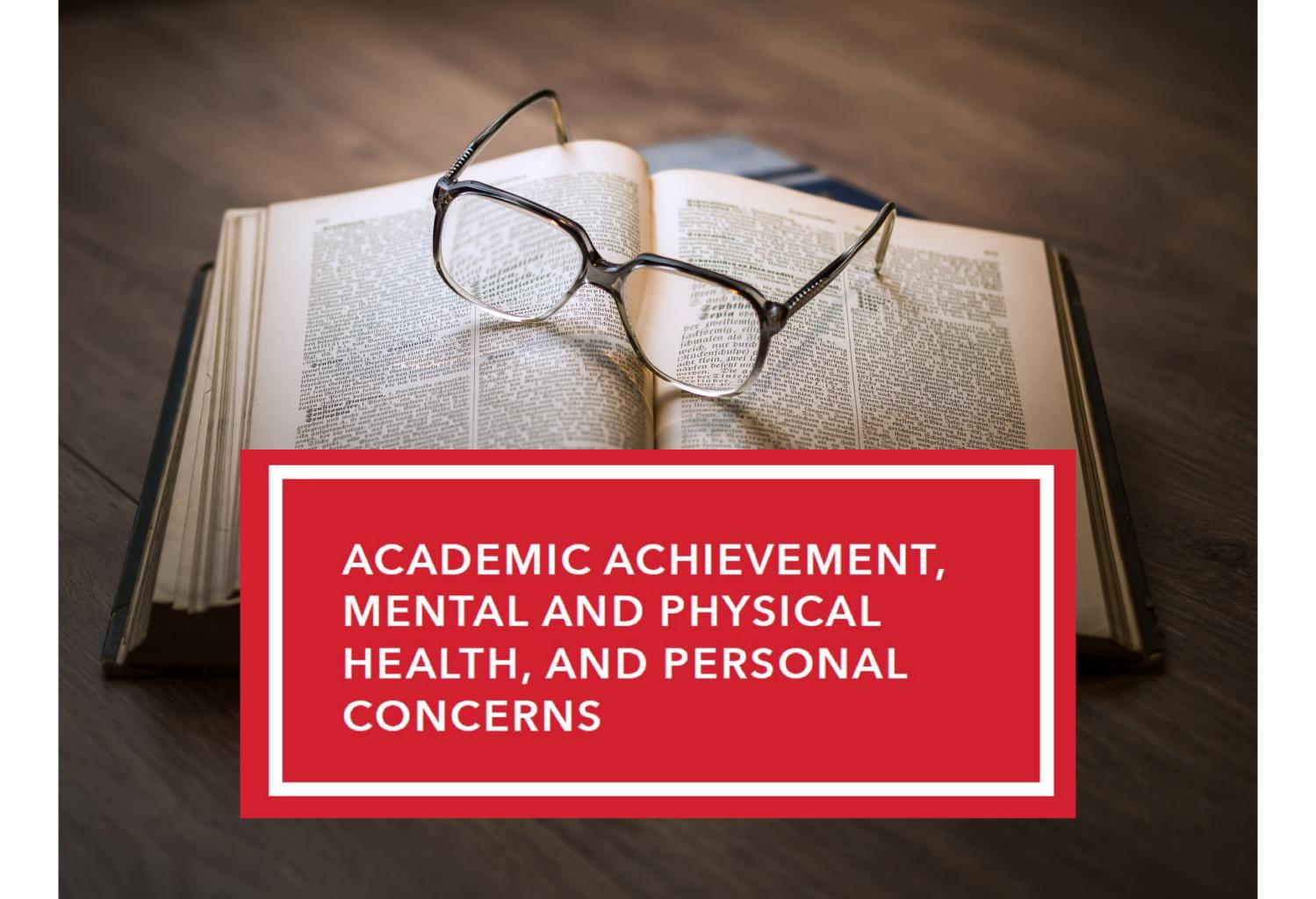
**CSU Student Homelessness** 

Homelessness

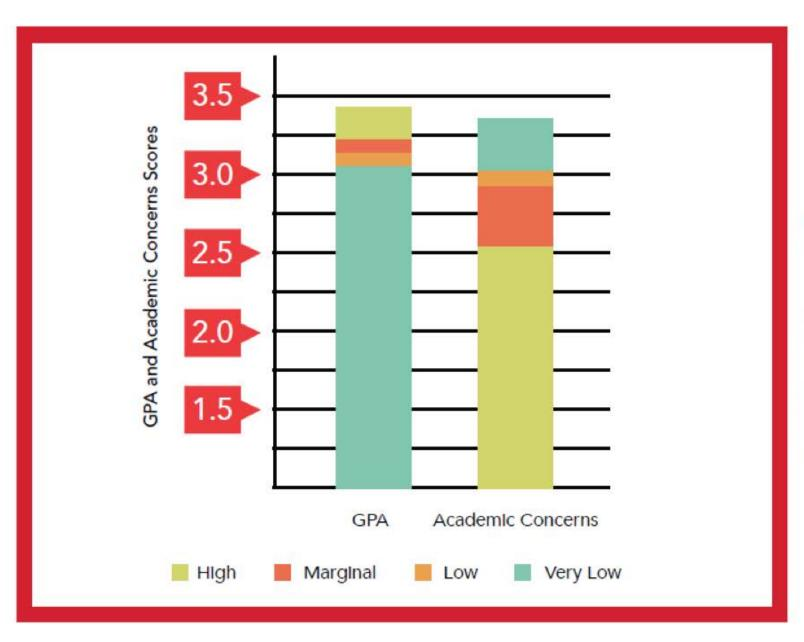
 Men (14.1%) experienced more homelessness than women (9.6%)

• First generation students (11.2%) slightly higher incidences of homelessness

	Homeless %	Housed %	
White/First generation	12.6%	87.4%	
Asian/First generation	9.6%	90.4%	Table 2
Black/African American/ First generation	18%	82%	Percentage of student homelessness by race/ethnicity and first generation college student status.
Native Hawaiian or Other Pacific Islander /First generation	8.9%	91.1%	
Hispanic Participants/ First generation	10.1%	89.9%	
Other/First generation	10.4%	89.6%	



#### **Food Security and Academics**



#### Figure 4

Food security as it is related to academics.

Note. GPA was based on self-report. Academic Concerns were created from the Presenting Problems Scale using a continuous variable from 1-5 based on current level of stress, where the score goes up with greater concern.

## Food Security and Academics



I would get bananas and I will cut it in half. I'd eat only half in the morning, and then I would wait five hours, then eat the other half, just so I have something in my stomach consistently...I would struggle to concentrate for sure, because sometimes that's all I could think about was where was my next meal going to come from.

Susan (CSUDH)



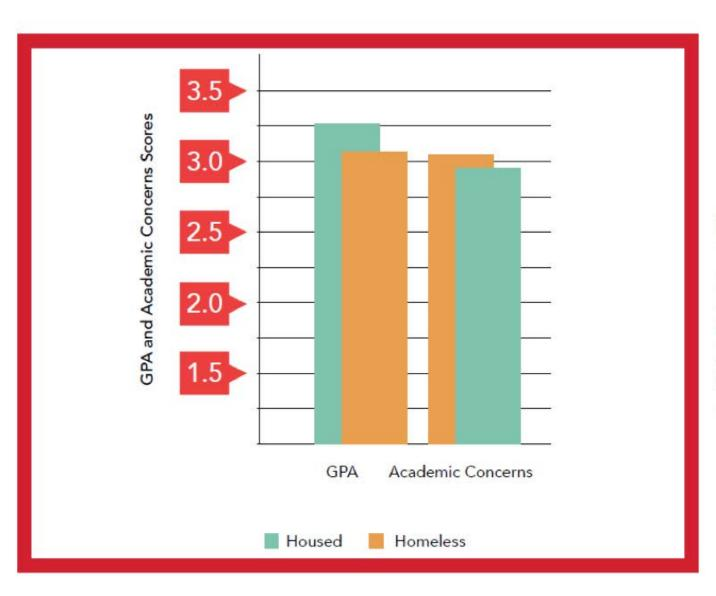


Figure 5

Homelessness and academics

Note. GPA was based on self-report. Academic Concerns were created from the Presenting Problems Scale using a continuous variable from 1-5 based on current level of stress, where the score goes up with greater concern.



This semester when my housing was really insecure was rough. I got a D in one class...I just cut down one in order to get fairly good grades in the others...

Clark (SDSU)



It affects my studying if I don't know where I'm going to go, where am I studying or am I concentrating on studying because I'm not worried about where I'm going to go.

Gabrielle (CSUDH)



Students spoke about high overall GPAs because they had additional study time as they found refuge in the library and in other campus spaces

#### Food Security and Health

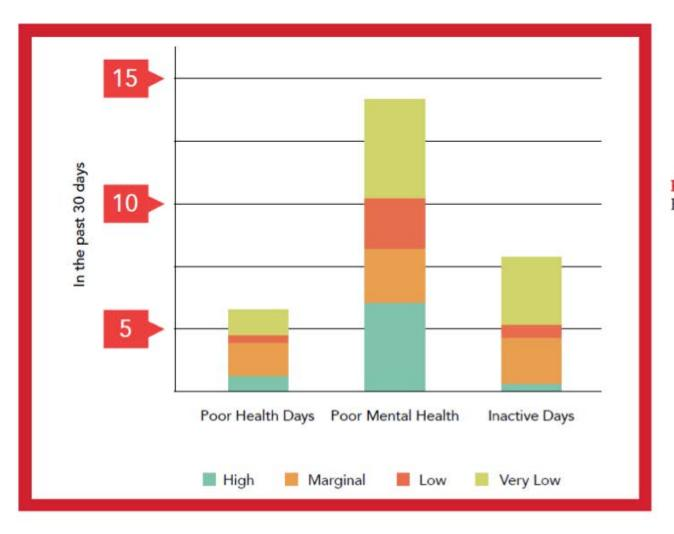


Figure 6
Food security and health.

### Food Security and Health

Canned foods just don't do it. Yesterday, all of a sudden I started with these tremors in my arms. Ugh, nutrition [laughs]. Just not enough time, not enough money. It's very hard to concentrate. You're exhausted. You couldn't read a book and you fall asleep. It's not easy, even in class.





#### Housing and Health

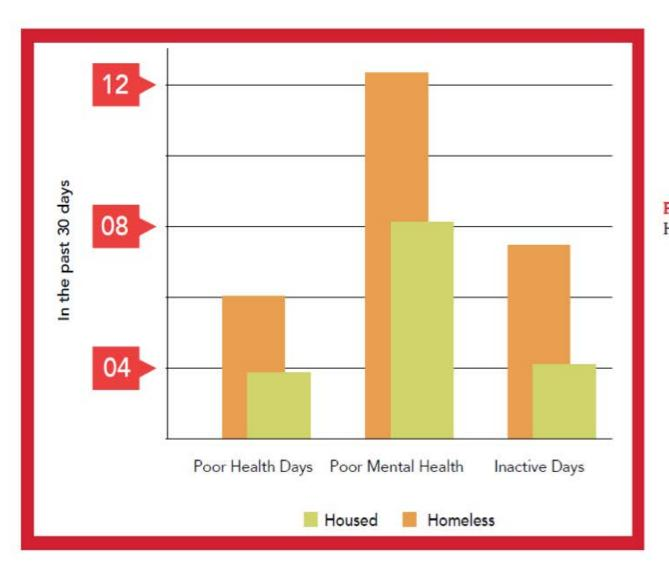
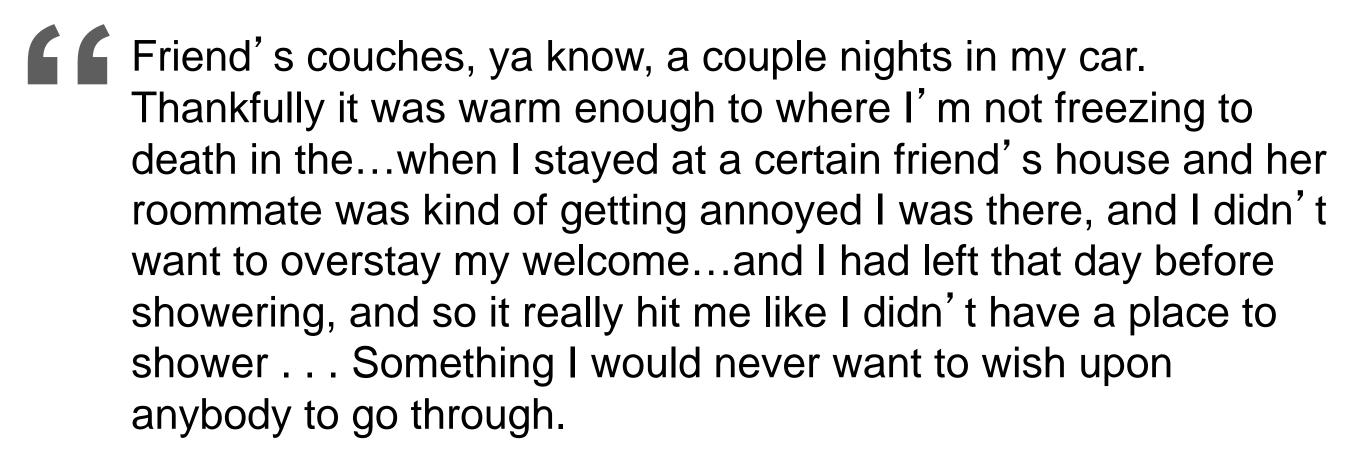


Figure 7
Homelessness and health.

### Housing and Health





Elizabeth (FSU)

#### Challenges

Meeting Basic Needs

- Most students who were food insecure did not report non-financial reasons
- 70.4% No extra money
- 26.6% Struggle to buy groceries due to budget
- 17.3% Confusion with bills

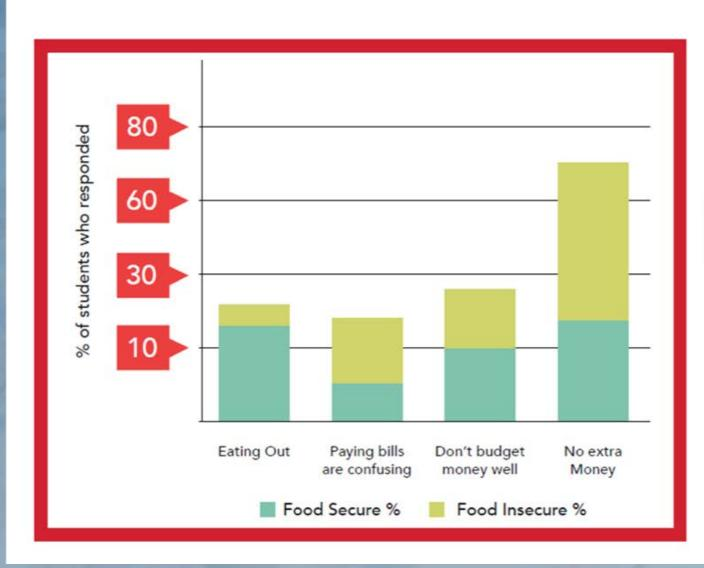
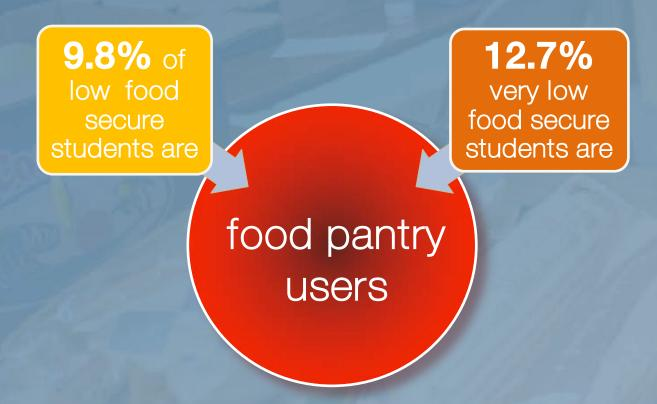
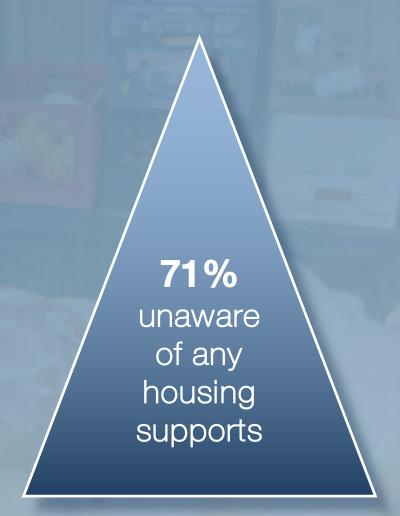


Figure 9
Budgeting explanations for why students could not buy groceries.

#### CSU Student Use of On-Campus Supports

#### Food resource use





Housing resource awareness

#### Service Use

**Food Pantries** 

... I felt like I had to justify why I was there to them, and they don't need that. They don't need that information, they just want you to be happy and healthy.



... myself and other students have experience where you go in there and it's like, "You can't come in here." Or, "this is supposed to be a temporary solution"

...The message was that I shouldn't keep coming down here, it was okay for me to come a few times but I need to move on.





10.1% of students who reported very low food security currently used CalFresh

7.5% of students who reported low food security currently used CalFresh

	Does not meet Criteria	Meets Criteria
CalFresh student exemptions	62.7%	37.3%
SNAP federal income guidelines	31.6%	68.4%
Meets both state and federal criteria	72.6%	27.4%

# CalFresh



I don't remember how much I got a month, but that was the only semester in college I've ever made the dean's list. I was getting healthy food. When I think about money problems, obviously, it consumes you...I was getting the nutrition, I was getting the energy. I was awake and eating breakfast every morning. It made a difference.

Fiona (SDSU)



#### Conclusions

- It is clear that food and housing security play a critical role in the health and personal and academic progress of students
- The enormity of the issues are daunting
- Responding to students who are housing or food insecure will require complex, long term approaches to solution building

#### Recommendations

- Development of affordable food and housing options for students.
- Target strategies to address the student populations that reported the highest levels of food insecurity and homelessness
- Conduct longitudinal research exploring basic needs security as predictors and protective factors that may promote persistence and degree completion

## Recommendations

- Incorporate single points of contact who are trained in trauma-informed perspective in programmatic responses
- Identify and institute creative campaigns to develop a campus culture of awareness and response
- Utilize campus-based CalFresh enrollment

#### Acknowledgements

Staff, faculty and administrators at all 23 Campuses
Study advisory board
Study research teams
Art Center College of Design

And most importantly, the students who share their time and experiences



Rashida Crutchfield
Rashida.Crutchfield@csulb.edu

Jennifer Maguire

<u>Jennifer.Maguire@humboldt.edu</u>

www.calstate.edu/BasicNeeds